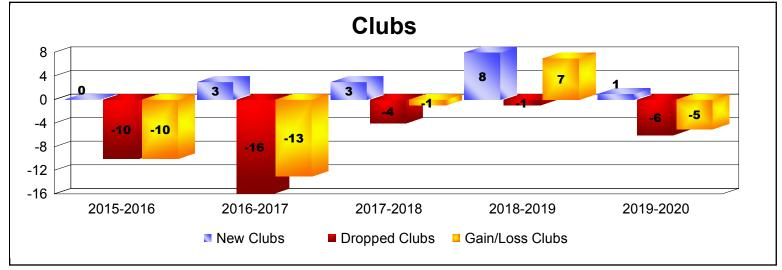
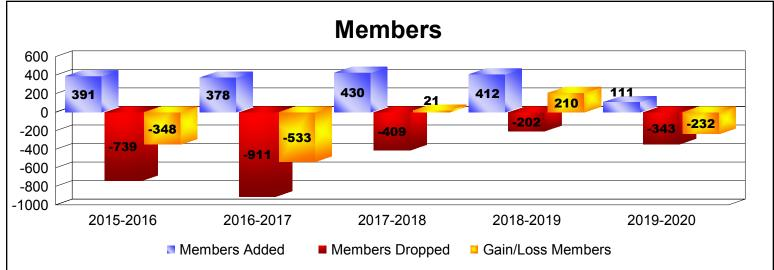
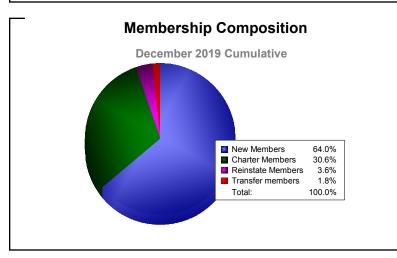
District 317 E

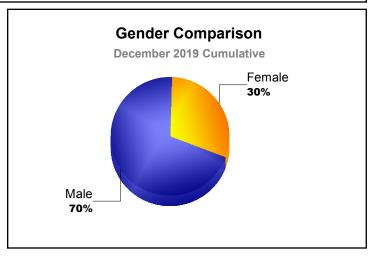
As of December 2019 Cumulative

Year	New Clubs	Dropped Clubs	Gain/ Loss Clubs	New Members	Charter Members	Reinstate Members	Transfer Members	Total Member Added	Total Members Dropped	Gain/ Loss Members
2015-2016	0	-10	-10	174	124	92	1	391	-739	-348
2016-2017	3	-16	-13	171	81	126	0	378	-911	-533
2017-2018	3	-4	-1	223	158	45	4	430	-409	21
2018-2019	8	-1	7	128	252	30	2	412	-202	210
2019-2020	1	-6	-5	71	34	4	2	111	-343	-232
Average	3	-7	-4	153	130	59	2	344	-521	-176









MBR0065 Page 1 of 1 1/6/2020 4:34:14AM